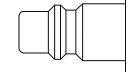
# Series 30 - Self-Venting Push-Button-Technology

Nominal Diameter 8 = 6<u>0 mm<sup>2</sup></u>



Safety coupling with a self-venting system for ISO 6150 B plug profile. Self-venting takes place during disconnection – no risk of pressurised hoses being tossed around. When the Push-Button is pressed for the first time, air is relieved from the coupling but the plug in the coupling remains locked. The plug is only disconnected when the Push-Button is pressed for the second time. System fulfils the requirements of ISO4414 – increased safety standards in the work place. DIN EN 983. Coupling body is 360° rotating so Push-Button is visible in any position



ISO 6150 B Profile



1.970 l/min. inlet pressure 6 bar, pressure drop 0.5 bar

\* maximum static working pressure with design factor 4 to 1.

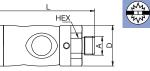


#### Self-Venting System

#### **30KPAW** Coupler with valve, Male Thread

Anodised aluminium, nickel-plated brass

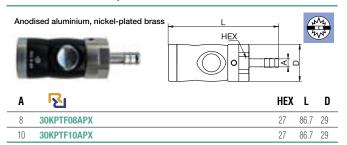




A	ا <u>ک</u> ا	HEX	L	D
G1/4	30KPAW13APX	27	71.7	29
G3/8	30KPAW17APX	27	70.7	29
G1/2	30KPAW21APX	27	73.7	29

### **30KPTF** Coupler with valve, Hose Barb

224



Self-Venting System

#### **30KPIW** Coupler with valve, Female Thread


Anodised aluminium, nickel-plated brass					
A 🔽	HEX L	D			
G1/4 <b>30KPIW13APX</b>	23 69.	7 29			
G3/8 <b>30KPIW17APX</b>	23 71.7	7 29			
G1/2 30KPIW21APX	27 73.7	7 29			





#### Self-Venting System

## **30SFAW** Plug without valve, Male Thread



### **30SFIW** Plug without valve, Female Thread

	el-plated steel				
A	_ کا	Č.	HEX	L	L1
G1/4	30SFIW13SXN	9086 30 13	17	40	10
G3/8	30SFIW17SXN	9086 30 17	19	42	10
G1/2	30SFIW21SXN	9086 30 21	24	43	12

### **30SFTF** Plug without valve, Hose Barb

Nickel-plated steel								
Α	R	<li>C</li>	L	L1	D			
8	30SFTF08SXN	9085 30 08	55	25	16			
10	30SFTF10SXN	9085 30 10	55	25	16			

