Series 50 - Brass/Steel



Mini industrial coupling, can be used with various media. Coupling system with single-hand operation. This system is extremely easy to operate and stands out for its small installation dimensions.

- Available on request:
 - in brass material with nickel plating
 - with additional end connections
 - other seals for different temperature ranges and fluids



Single Shut-Off

Working Pressure*:

up to 35 bar

Material:

- Coupling: Brass
- Plug: Brass
- Seals: NBR

Working Temperature:

-20°C up to +100°C (NBR)

Flow Rate Air:

120 l/min.

inlet pressure 6 bar, pressure drop 0.5 bar

Flow Rate Water:

1.8 l/min.

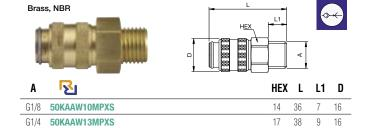
pressure drop 0.5 bar



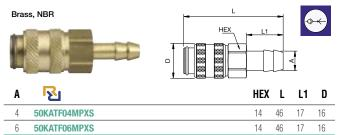
→←

Single Shut-Off

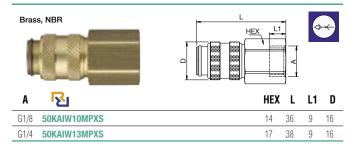
50KAAW Coupler with valve, Male Thread



50KATF Coupler with valve, Hose Barb



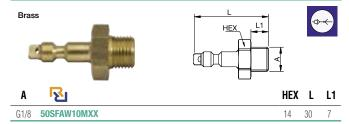
50KAIW Coupler with valve, Female Thread



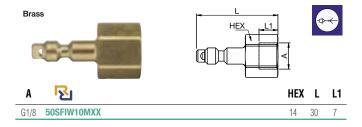
^{*} maximum static working pressure with design factor 4 to 1.



50SFAW Plug without valve, Male Thread



50SFIW Plug without valve, Female Thread



50SFTF Plug without valve, Hose Barb

